



Low profile 4.8cm height Unique elegant design Easy to install Compliant to EN 60 598-2-22 Certificated by ENEC Kema Keur Protection rate IP42 High temperature batteries Ni-Cd Opal diffuser version (EL5) Autotest version

The Cronus 6W is a compact low profile luminary with a stylish design which offers an attractive emergency lighting solution for a wide variety of areas.

3 YEAR GUARANTEE

An additional small incandescence lamp is embodied in Cronus 6W indicating the normal charging mode while providing a smart night light solution.

A full range of accessories, including a recessed base for wall or flush mounting and a plexiglass sign for deploying the luminary as an exit sign, as well as the opal diffuser version, are available in order to fulfill every modern need.

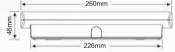
All luminaries have a 3 years warranty to ensure product's reliability.



EL6RB

02-435

CE KEMA IP42





Order code	8	茶	(\mathcal{A})	(* -)	A Solo
EL5	FL6W T5	-	90'	2,4V-1,5Ah NiCd	Non maintained
EL6	FL6W T5	60 Lm	90'	2,4V-1,5Ah NiCd	Non maintained
EL6-210	FL6W T5	210 Lm	60'	6V-1,5Ah NiCd	Non maintained
EL6-3H	FL6W T5	70 Lm	180'	6V-1,5Ah NiCd	Non maintained
EL6-AUT	FL6W T5	210 Lm	60'	6V-1,5Ah NiCd	Non maintained
EL6M-AUT	FL6W T5	210 Lm	60'	6V-1,5Ah NiCd	Maintained
Order code	Description				
EL6PS LR	Double side exit sign (Left / Right)				
EL6PS D	Double side exit sign (Down)				

Recessed base (both for wall or flush mounting)

Exit sign legend (Left/Right/ Down)



Specification


Autotest function

LED Indications (lights with 1 LED) Stand by Stand by, First test to be executed or delayed duration test Fault: Lamp Failure Fault: Battery capacity too low or charge current incorrect On Blinking Alternatively Blinking

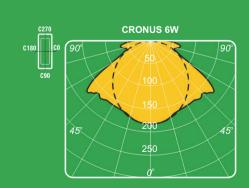
Applications

Residential applications Offices Hotels Restaurants Schools Self - contained emergency luminary, with maintained or non - maintained operation and an emergency duration of 60', 90' or 180' minutes. Certified by ENEC Kema Keur that meets all the European Standards. Utilizes a 6W fluorescence lamp and has IP42 protection rate. Body material made of ABS plastic and diffuser of Polycarbonate (glue wire tested 850 °C). Battery type is Ni-Cd, rechargeable of high temperature. A built-in incandescence lamp will indicate in real time the normal charging operation.

Suggested type for non - maintained luminary with 6W fluorescence lamp and 90' minutes emergency duration: **Cooper Cronus 6W:** <u>**EL6**</u>



Polar Diagram



Distance for 1 Lux Distance for 0,5 Lux --**•**•• h 03.98 08.32 02.60 | 02.32 06.95 01.96 05.58 03.29 07.16 02.80 04.08 08.62 02.22 07.17 01.92 05.62 03.31 07.35 03.00 02.03 07.25 01.85 05.65 04.13 08.90 03.33 07.46 03.20 01.89 06.98 01.75 05.68 03.99 09.24 03.34 07.63 03.50 01.56 05.65 03.81 09.63 03.32 06.62 01.56 07.77 00.89 03.59 10.20 03.20 04.00 06.18 00.92 05.40 08.00

21

Photometric Data