

For more details on EcoSet system, installation and control scan the QR code.

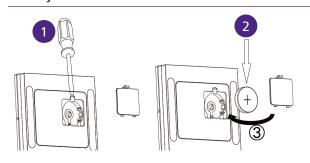


Mounting Instructions

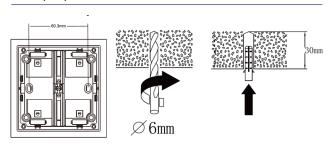
12NC	911401562843	Battery type	CR2450 (not included)
Full description	EcoSet BLE Wall Switch	Power supply	DC 3V
Overall dimensions	86mm x 88mm x 14.5mm	Ingress Protection	IP20 (for Indoor use only)
Communication via	Bluetooth	Storage Temperature	-20°C to 60°C
Mounting options	Wall or desktop (Note: for desktop mounting, self-adhesive tape not included.)	Operating temperature	-20°C to 55°C

Note: Please read these instructions and installation guidance carefully before installing or using this product.

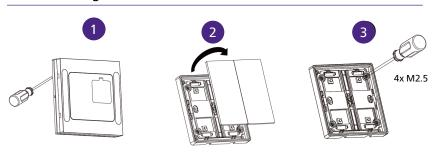
Battery installation



Wall preparation



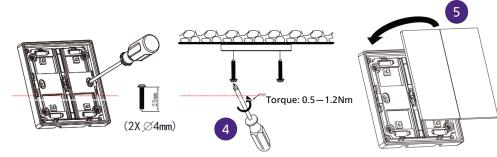
Wall mounting



Functions

Control	ON		Turns light on	
	OFF		Turns light off	
	+ Brightness increase*			
		_		Brightness decrease*
	Set up	ON &	+	Search & join an open group

* short press = 10% dimming step, long press = smooth dimming



- 1. Ask a professional to install the wall switch on a wall.
- 2. The wall panel should be not blocked or adjacent to metal objects to ensure optimum signal transmission.
- 3. The wall panel should be installed far away from transformers, switching devices and communication devices (e.g. Wifi routers).
- 4. If the panel is not working replace the battery.
- 5. Keep the wall panel clean by using a low concentration alcohol cleaning agent applied with a dry cloth. Avoid using water.



© 2023 Signify Holding. All rights reserved. The information provided herein is subject to change, without notice. Signify does not give any representation or warranty as to the accuracy or completeness of the information included herein and shall not be liable for any action in reliance thereon. The information presented in this document is not intended as any commercial offer and does not form part of any quotation or contract, unless otherwise agreed by Signify.

Philips and the Philips Shield Emblem are registered trademarks of Koninklijke Philips N.V. All other trademarks are owned by Signify Holding or their respective owners.